

VOLUME 2 of 2



ESC (200), RDY (400), BRG (500), DRN (600), MOT (700), OHS (720)


VOLUME 2 of 2

MARCH 2025

PART 1 OF 2


SERIES 200 (ESC)

EROSION AND SEDIMENT CONTROL






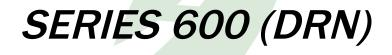
ROADWAY






BRIDGE






DRAINAGE




SERIES 700 (MOT)

MAINTENANCE OF TRAFFIC



SERIES 720 (OHS)

OVERHEAD SIGN





ITS (1000, 1100, 1200, 1300, 1400, 1500, 1600, 1700, 1800, 1900, 2000, 2100, 2500)


VOLUME 2 of 2

MARCH 2025

PART 2 OF 2




POLE ASSEMBLY




SERIES 1100 (ITS)

DYNAMIC MESSAGE SIGN





CABINET WIRING





ROADWAY WEATHER INFORMATION SYSTEM






SOLAR POWERED GENERATOR ASSEMBLY




TOWER MOUNTED CAMERA ASSEMBLY






WEIGH-IN-MOTION



SERIES 1700 (ITS)

FLASHING SIGN BEACON






INTERMEDIATE POWER DISTRIBUTIONS CENTERS (IPDC) FACILITY




CONDUIT DETAILS AT INTEGRAL ABUTMENT BRIDGE




SERIES 2000 (ITS)

100 FT MONOPOLE CAMERA TOWER



SERIES 2100 (ITS)

VIDEO POWER JUNCTION BOX



SERIES 2500 (BUS)

PLAZA ELECTRICAL WORK

