ILLINOIS TOLLWAY AUGUST 2024 REPORTING

MONTHLY ENGINEERING RESOURCES

- Move Illinois Capital Program
- Central Tri-State Tollway (I-294) Project
- I-490 Tollway Project
- Systemwide Improvements



ILLINOIS TOLLWAY AUGUST 2024 BOARD MEETING



Move Illinois Budget Summary

Preliminary as of July 31, 2024

Program Element	Current Budget (millions)	Total Obligations (millions)	Budget Remaining (millions)
Tri-State Tollway (I-94/I-294/I-80)	\$4,271.0	\$4,165.2	\$105.8
Reagan Memorial Tollway (I-88)	\$347.1	\$334.4	\$12.7
Jane Addams Memorial Tollway (I-90)	\$2,369.5	\$2,328.7	\$40.8
Veterans Memorial Tollway (I-355)	\$180.4	\$170.2	\$10.2
Systemwide Improvements (SW)	\$3,194.6	\$2,150.4	\$1,044.2
Tri-State (I-294)/I-57 Interchange	\$310.0	\$307.8	\$2.2
Elgin O'Hare Western Access (EOWA)	\$4,269.1	\$3,546.9	\$722.2
Other Emerging Projects	\$276.3	\$60.2	\$216.1
Move Illinois Total	\$15,218.1	\$13,063.8	\$2,154.3

August Board Engineering Agenda Items

Project	Project Description	Firm Name	Service Type	Current Budget (millions)	Total Obligations (millions)	Budget Remaining (millions)	Board Item#
Other Em	nerging Projects			\$276,302,726	\$60,211,284	\$216,091,442	
4952	Plaza Improvements at Plaza 47 (Halsted Street Plaza)	Foundation Mechanics, LLC	Construction		\$8,814,479		1
Projected	d Balance After Board Awards				\$69,025,763	\$207,276,962	
Elgin O'H	lare Western Access (EOWA)			\$4,269,139,478	\$3,546,898,596	\$722,240,881	
4727	I-490, Bensenville Yard Overpass from Franklin Avenue to Illinois Route 19	Lorig Construction Company	CO/EWO		\$3,250,000		2
Projected	d Balance After Board Awards				\$3,550,148,596	\$718,990,881	

MOVE ILLINOIS CAPITAL PROGRAM

DATA THROUGH JULY 2024

The Illinois Tollway is in year 13 of the 16-year, \$15 billion capital program, *Move Illinois: The Illinois Tollway Driving the Future.*

MOVE ILLINOIS PROGRAM BUDGET OVERVIEW (2012-2024)

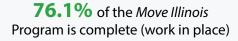
\$13.1 billion or **85.8**% of the program budget committed

58.3 billion, or approximately 54.3%, in construction work

53.1 billion, or approximately 20.6%, in consultant services

\$1.7 billion, or approximately 11.2%, in other costs (utilities, ROW, misc.)

\$210.6 million in reimbursement agreements has been approved; reducing overall program costs by 1.4%





PROGRAM EXPENDITURES (2012-2024)



2012 \$11,463,448,487.29 spent 2027

PROGRAM BUDGET BY CORRIDOR (2012-2024)

Program Element	Current Budget (millions)	Original Awards to Date (millions)	Contract Changes (CO/EWO/Supp.) (millions)	Total Obligations* (millions)	Budget Remaining (millions)
I-94/I-294/I-80	\$4,271.0	\$3,893.4	\$271.8	\$4,165.2	\$105.8
I-88	\$347.1	\$332.5	\$1.9	\$334.4	\$12.7
I-90	\$2,369.5	\$2,246.5	\$82.2	\$2,328.7	\$40.8
I-355	\$180.4	\$156.1	\$14.1	\$170.2	\$12.3
SW	\$3,194.6	\$1,922.6	\$227.8	\$2,150.4	\$1,042.1
I-294/I-57	\$310.0	\$294.8	\$12.9	\$307.8	\$2.2
EOWA	\$4,269.1	\$3,349.1	\$197.8	\$3,546.9	\$722.2
Other emerging projects	\$276.3	\$73.2	(\$13.0)	\$60.2	\$216.1
Totals	\$15,218.1	\$12,268.2	\$795.6	\$13,063.8	\$2,154.3

*Total Obligations = Original Awards to Date + Contract Changes (CO/EWO/Supplements)
NOTE: \$572.2 million of additional Right of Way and Utility Authorizations reclassified from Contract Changes to Original Awards to Date

PROGRAM METRICS (2012-2024)

Created or sustained up to **134,080** jobs

Awarded **881** construction and professional services contracts

Closed out **645** construction and professional services contracts

MOVE ILLINOIS CAPITAL PROGRAM

DATA THROUGH JULY 2024

\$0

\$1,000,000,000 \$900,000,000 \$800,000,000 \$700,000,000 \$600,000,000 \$500,000,000 \$300,000,000 \$200,000,000 \$100,000,000

2024 YTD	2024 Estimated Expenditures	Progress Through July 2024**	Percent Complete
Construction	\$786,076,903	\$316,642,416	40%
Design	\$51,305,903	\$26,291,378	51%
Inspection	\$127,685,324	\$77,659,795	61%
Other*	\$432,288,698	\$122,414,938	28%
Total	\$1,397,356,828	\$543,008,527	39%

^{*}Other includes non-roadway, right-of-way, utilities and third-party payments.

Preliminary financials are provided, as end-of-year data will be confirmed with the closing of the general ledger.

2024 PROGRAM METRICS (THROUGH JULY 2024)

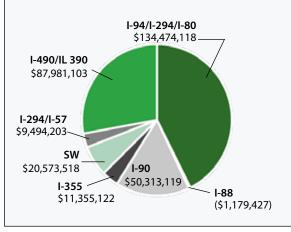
Awarded **38** construction and professional services contracts

Awarded **23** construction contracts less than \$10 million

Closed out **37** construction and professional services contracts

CHANGE ORDERS AND EXTRA WORK ORDERS (2012-JULY 2024)

\$313,298,082 executed **3.99%** of program award



MOVE ILLINOIS PROGRAM PROGRESS MAP



COMPLETED

- Jane Addams Memorial Tollway (I-90) Rebuilding and Widening
- Illinois Route 390 Tollway Construction
- Existing System Needs Reagan Memorial Tollway (I-88),
 Veterans Memorial Tollway (I-355), Edens Spur Tollway (I-94)
- Tri-State Tollway (I-294)/I-57 Interchange

CONSTRUCTION UNDERWAY

- I-490 Tollway Construction
- Central Tri-State Tollway (I-294) Reconstruction
- · Systemwide Improvements

^{**}Financial data presented is preliminary, unaudited and subject to change.

CENTRAL TRI-STATE TOLLWAY (I-294) PROJECT

DATA THROUGH JULY 2024

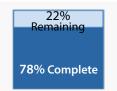


- Reconstructing and widening 22 miles of I-294 from Balmoral Avenue to 95th Street
- Project scheduled from 2018-2026

TOTAL PROJECT SPEND

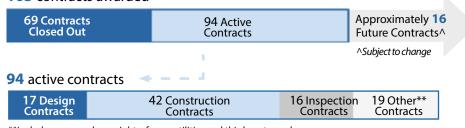
\$4,048,316,889 project budget

- \$3,150,528,798 spent
- \$897,788,091 remaining



CONTRACT STATUS

163 contracts awarded



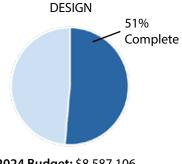
^{**}Includes non-roadway, right-of-way, utilities and third-party work

CHANGE ORDERS AND EXTRA WORK ORDERS

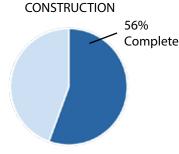
- \$124,897,108 executed
- **4.8%** of award

CORRIDOR STATUS DIAGRAM Design Construction Balmoral Avenue SCHILLER PARK BENSENVILLE 490 - I-490 Tollway Project ELMHURST OAK BROOK ### BNSF Bridge WESTERN SPRINGS HINSDALE Mile Long Bridge WILLOW JUSTICE HICKORY HILLS 95th Street Graphic not to scale

2024 PROJECT PROGRESS BY PHASE



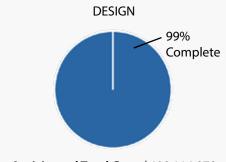
2024 Budget: \$8,587,106 Spent: \$4,410,222



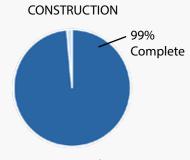
2024 Budget: \$385,717,775



CENTRAL TRI-STATE BUDGET COMMITTED BY PHASE

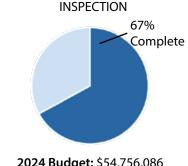


Anticipated Total Cost: \$408,114,878 Committed: \$408,076,812



Anticipated Total Cost: \$2,903,902,434

Committed: \$2,862,326,682





Anticipated Total Cost: \$440,682,745

Committed: \$442,844,345

ELGIN O'HARE WESTERN ACCESS (EOWA) PROJECT

I-490 AND ILLINOIS ROUTE 390 TOLLWAYS - DATA THROUGH JULY 2024



The I-490 Tollway, coupled with the new Illinois Route 390 Tollway, will provide 17 miles of new toll roads and direct access to O'Hare International Airport.

TOTAL PROJECT SPEND

\$4,269,139,478 project budget

- \$2,802,972,834 spent
- **\$1,466,166,643** remaining



CONTRACT STATUS

166 contracts awarded

99 Contracts C	Closed Out	67 Active Contracts	Approximately 23 Future Contracts^
		1	^Subject to change
7 active contract	ts « – – –	- 4	

^{**}Includes non-roadway, right-of-way, utilities and third-party work

CHANGE ORDERS AND EXTRA WORK ORDERS

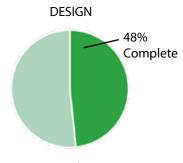
- \$87,981,103 executed
- **4.9%** of award

DES PLAINES BENSENVILLE FRANKLIN PARK Graphic not to scale

I-490 CORRIDOR STATUS DIAGRAM

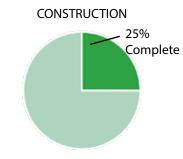
Design Construction Interchange

2024 PROJECT PROGRESS BY PHASE



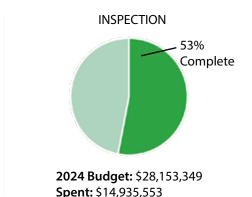
2024 Budget: \$21,993,373

Spent: \$10,639,190

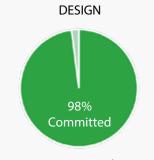


2024 Budget: \$264,993,096

Spent: \$66,392,230

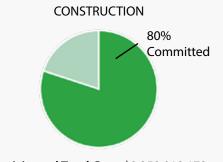


ILLINOIS ROUTE 390 AND I-490 BUDGET COMMITTED BY PHASE



Anticipated Total Cost: \$443,548,616

Committed: \$434,657,994



Anticipated Total Cost: \$2,352,019,172

Committed: \$1,882,181,569



Anticipated Total Cost: \$332,674,779

Committed: \$283,672,468

SYSTEMWIDE CONTRACT STATUS

DATA THROUGH JULY 2024



2024 PROJECT HIGHLIGHTS

- M-1 Maintenance Facility improvements
- M-4 Maintenance Facility improvements
- Plaza 41 improvements
- Pavement and Bridge Repairs on I-90
- Pavement Repairs Systemwide

TOTAL PROJECT SPEND

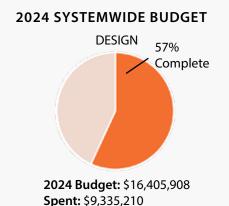
\$1,312,357,604 project budget

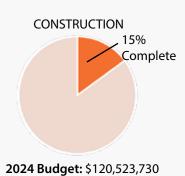
- **\$911,778,273** spent
- \$400,579,331 remaining



2024 CONSTRUCTION CONTRACT STATUS

- Construction contracts awarded: 21
- Current board contracts: 0
- Anticipated future 2024 construction contracts: 10





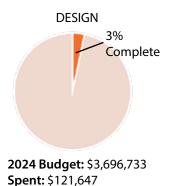


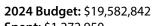
Spent: \$18,030,226

2024 Budget: \$14,614,858

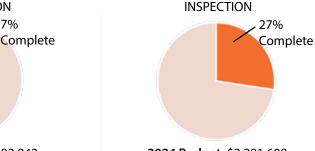
Spent: \$5,852,134

2024 MAINTENANCE FACILITY BUDGET





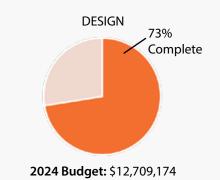
CONSTRUCTION



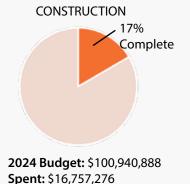
2024 Budget: \$2,281,608 **Spent:** \$624,846

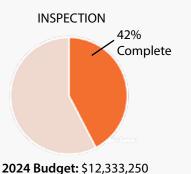
Spent: \$1,272,950

2024 BRIDGE, PAVEMENT, SAFETY APPURTENANCE AND RAMP REPAIRS BUDGET



Spent: \$9,213,563





Spent: \$5,227,287